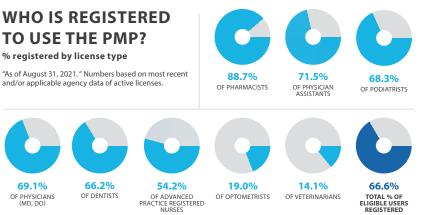


Fiscal Year 2021 PMP Data

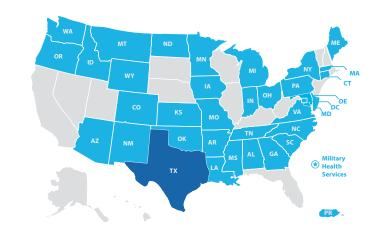
QUARTER 4



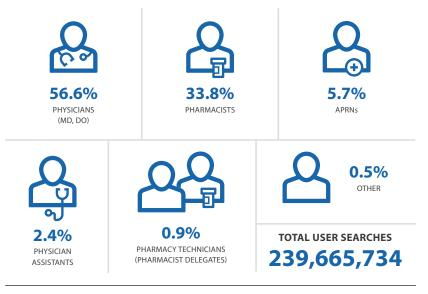
"From FY2020 to FY2021, the number of registrants increased by 11,389."

PARTNER STATES

Texas partners with 36 other states/entities to share data via the PMP Interconnect.



WHO USES THE TEXAS PMP? % of user searches by license type



INTEGRATED ACCESS

Integration allows providers immediate access to the PMP through their EHR.

SEARCHES FROM AN INTEGRATED EHR

197,330,282

H 19% FROM PMP AWARXE WEB INTERFACE

O I ''O FROM AN INTEGRATED EHR



35,047,115

Controlled substances dispensed, as reported to the Texas Prescription Monitoring Program (PMP) in FY2021 (Sep 2020 – Aug 2021)

TOP 15 CONTROLLED SUBSTANCES DISPENSED

Controlled Substance	NUMBER OF Rx
HYDROCODONE	4,623,777
TRAMADOL	3,742,628
DEXTROAMPHETAMINE	3,158,724
ALPRAZOLAM	2,784,148
CODEINE	2,869,533
ZOLPIDEM	2,155,812
CLONAZEPAM	1,814,110
METHYLPHENIDATE	1,569,514
PHENTERMINE	1,326,183
TESTOSTERONE	1,411,628
AMPHETAMINE	1,281,834
LORAZEPAM	1,309,414
PREGABALIN	1,199,278
OXYCODONE	906,090
DIAZEPAM	649,211

TEXAS STATE BOARD OF PHARMACY

txpmp.org