

FISCAL YEAR 2022

PMP Data Quarter Three

MARCH 01, 2022 - MAY 31, 2022



8,923,956

Controlled substances dispensed, as reported to the Texas Prescription Monitoring Program (PMP) in FY2022-Q3.

WHO IS REGISTERED TO USE THE PMP? % registered by license type

Numbers based on most recent agency data of active licenses in Texas, as of November 30, 2021.



95.4% PHARMACISTS



80.7% PODIATRISTS



75.6%PHYSICIAN
ASSISTANTS



73.7% DENTISTS



68.0% PHYSICIANS (MD, DO)



25.4% 18.0% OPTOMETRISTS VETERINARIANS



64.3% REGISTERED NURSES



70.3%
TOTAL % OF
ELIGIBLE USERS
REGISTERED

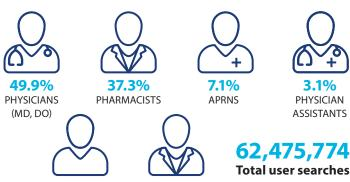




txpmp.org


WHO USES THE TEXAS PMP?

% of user searches by license type



1.4% 1.3% PRESCRIBER DELEGATES

TOP 5 CONTROLLED SUBSTANCES DISPENSED

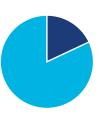


INTEGRATED ACCESS

Integration allows providers immediate access to the PMP through their Electronic Health Records (EHR).

50,782,534

Searches from an integrated EHR



19% FROM PMP AWARE WEB INTERFACE

81% FROM AN INTEGRATED EHR

PARTNER STATES

Texas partners with 36 other states, territories, and entities to share data via the PMP Interconnect.

